

Thursday, August 24, 2017

FX Themes/Strategy/Trading Ideas

- Softer UST yields (bull flattened presumably on a haven bid) undermined the USD on Wednesday with the August US manufacturing PMI and July new home sales also on the wrong side of expectations.
- With Trump's shutdown threat (with respect to the US government) and NAFTA threat hitting the news, risk appetite levels also slipped. EZ/US equities were slightly negative as the cyclicals (AUD, NZD, CAD) underperformed across the board while JPY edged higher across G10 space, including against the USD.
- On the EUR front, rhetoric from the ECB's Hansson and Weidmann on Tuesday indicated comfort with the EUR's recent moves on the back of improving fundamentals while Draghi did not address the issue of the EUR at his appearance yesterday. This, together with better than expected EZ August manufacturing/composite PMIs, pushed the EUR-USD back above the 1.1800 handle.
- Today, the calendar for central bank-speak is vacant and all eyes may continue to turn to Yellen's and Draghi's address tomorrow at Jackson Hole. Intra-day, lingering USD vulnerability may persist primarily against the EUR and the JPY while price action for the cyclicals may continue to be dependent on risk appetite fluctuations.
- Structurally, US-centric USD negativity (this time from Trump) once again
 has pressured broader global risk appetite levels and underpinned the USD
 instead (especially against the cyclicals and selected EM/Asians).

Asian FX

- On the Asian net portfolio inflow front, the KRW and the TWD (and even the IDR) may remain relatively more vulnerable on near term outflow pressures, while the INR is still being subject to near term moderation of inflows. Elsewhere, we detect a stabilization of net inflows for the PHP and the TWD. Near term, inherent USD shakiness may however be masked by potential risk appetite jitters in Asia, keeping the regional pairs trapped in recent ranges.
- On the risk appetite front, note that the FXSI (FX Sentiment Index) retracted higher (moderating risk appetite) within Risk-neutral territory on Wednesday.
 Meanwhile, the ACI (Asian Currency Index) may attempt to inch lower if USD vulnerability continues to permeate the market of if risk appetite levels

Treasury Research & Strategy

Emmanuel Ng

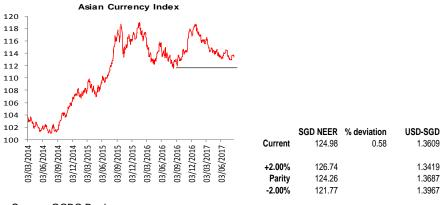
+65 6530 4073

ngcyemmanuel@ocbc.com



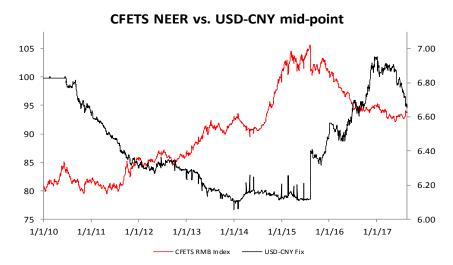
stabilize.

SGD NEER: The SGD NEER is firmer on the day at around +0.58% above its perceived parity (1.3687) with NEER-implied USD-SGD thresholds softer on the day following overnight USD developments. Expect the NEER to be bounded intra-day buy +0.40% (1.3633) and +0.70% (1.3592) as USD-Asia remains buffeted by cross-currents.



Source: OCBC Bank

 CFETS RMB Index: This morning, the USD-CNY mid-point fell (largely as expected) to 6.6525 from 6.6633 on Wednesday. This still saw the CFETS RMB Index weakening to 93.73 from 93.79 yesterday.



Source: OCBC Bank, Bloomberg

EUR-USD



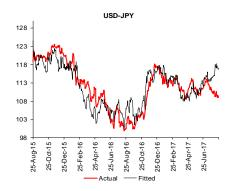
G7



upper reaches of its recent range with little jawboning from the ECB yesterday. Short term implied valuations remain slightly range bound (if a little top heavy multi-session) ahead of Draghi tomorrow. Expect a 1.1735-1.1865 corridor for the EUR-USD to prevail in the interim, with perhaps more directionality to be had from a heavy EUR-JPY.

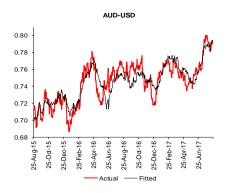
EUR-USD may loiter near the

Source: OCBC Bank



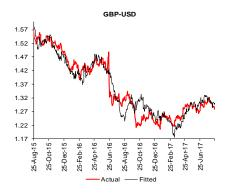
USD-JPY
 A soft USD-JPY may remain the most efficient avenue to express USD vulnerability and potential for risk aversion in the near term, with 109.00 continuing to look porous. Additionally, note that short term implied valuations have continued to edge away from recent highs and 108.60 may continue to tempt.

Source: OCBC Bank



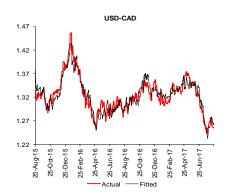
• AUD-USD With market attention likely focused on G3 into the end of the week, the AUD-USD will have to look toward risk appetite gyrations for inspiration instead. To this end, we'd retain a preference to fade upticks away from a 0.7900 central tendency in the AUD-USD in the interim despite still underpinned short term implied valuations. Elsewhere, NZD-USD tested lower after the NZ Treasury downgraded its growth forecasts and going ahead, expect markets to stay bid on the AUD-NZD with 1.1000 within reach.

Source: OCBC Bank



• **GBP-USD** The drag from prevailing Brexitrelated negativity may continue to buoy the EUR-GBP, especially with the latest breach of 0.9200. Meanwhile, with short term implied valuations also softening, cable is in danger of staging a sustained breach of 1.2800 with the 200-day MA (1.2652) looming.

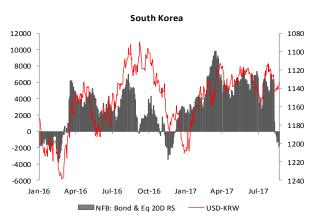


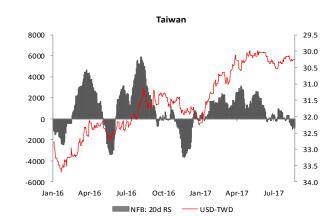


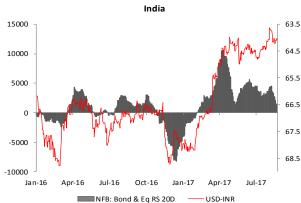
• USD-CAD Despite slightly shaky investor sentiment and mixed USD signals, USD-CAD managed to ride lower on the back of firmer crude on Wednesday. Slightly heavier short term implied valuations may not exert discernible influence in the near term, especially if NAFTA concerns linger. Expect range bound price action within 1.2500-1.2600 in the interim.

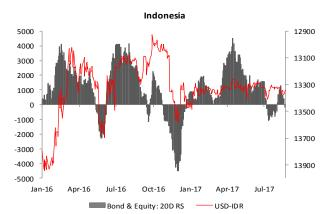
Source: OCBC Bank

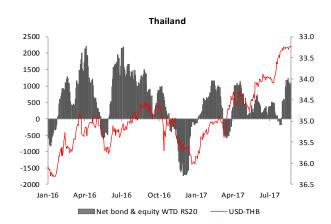
USD-Asia VS. Net Capital Flows

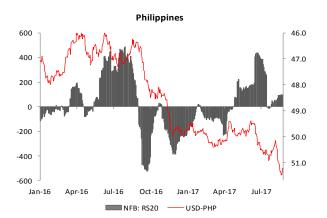




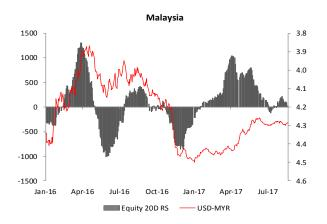




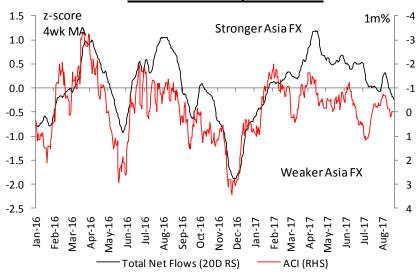




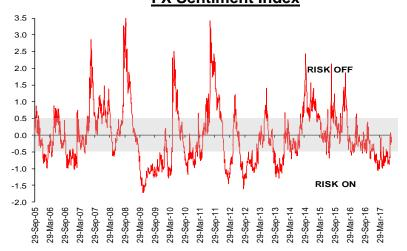




ACI VS. Net Capital Flows



FX Sentiment Index





0.265

0.38

0.121

0.217

1M Correlation Matrix												
Security	DXY	USGG10	CNY	SPX	MSELCA	CRY	JPY	CL1	VIX	ITRXEX	CNH	EUR
DXY	1	0.378	0.148	0.125	0.031	-0.373	0.461	-0.375	-0.075	-0.065	0.171	-0.937
SGD	0.557	-0.334	-0.571	-0.379	-0.131	-0.631	-0.225	-0.6	0.517	0.466	-0.472	-0.378
JPY	0.461	0.947	0.901	0.827	0.33	0.38	1	0.299	-0.784	-0.814	0.914	-0.498
USGG10	0.378	1	0.868	0.8	0.281	0.508	0.947	0.426	-0.769	-0.786	0.889	-0.451
THB	0.364	0.454	0.585	0.396	0.104	-0.044	0.545	-0.074	-0.49	-0.308	0.43	-0.44
TWD	0.297	-0.197	-0.183	-0.431	-0.65	-0.668	-0.12	-0.638	0.383	0.535	-0.265	-0.362
PHP	0.255	-0.587	-0.687	-0.74	-0.472	-0.857	-0.558	-0.791	0.645	0.849	-0.757	-0.213
INR	0.238	0.057	-0.017	-0.305	-0.489	-0.461	-0.003	-0.446	0.173	0.372	-0.096	-0.413
CAD	0.223	-0.333	-0.592	-0.218	-0.18	-0.276	-0.28	-0.267	0.527	0.338	-0.411	-0.003
CNH	0.171	0.889	0.979	0.799	0.342	0.596	0.914	0.509	-0.798	-0.907	1	-0.262
CNY	0.148	0.868	1	0.775	0.355	0.542	0.901	0.47	-0.817	-0.889	0.979	-0.242
MYR	0.112	-0.428	-0.564	-0.411	-0.517	-0.55	-0.387	-0.572	0.657	0.558	-0.55	-0.015
CCN12M	0.084	-0.563	-0.534	-0.432	-0.299	-0.677	-0.42	-0.642	0.509	0.471	-0.492	0.102
IDR	0.006	-0.611	-0.635	-0.622	-0.606	-0.798	-0.55	-0.73	0.594	0.799	-0.706	0.067
NZD	-0.128	0.738	0.869	0.607	0.264	0.697	0.677	0.612	-0.67	-0.779	0.862	-0.046

-0.597

0.228

0.536

0.828

0.291

-0.782

-0.107

0.397

0.576

-0.498

-0.521

0.243

0.332

0.231

-0.002

-0.718

0.351

0.644

-0.084

0.2

-0.528

0.218

0.506

0.718

0.307

0.817

-0.101

-0.554

-0.552

0.08

0.827

-0.167

-0.557

-0.746

0.099

-0.803

-0.066

0.603

0.785

-0.262

-0.937 Source: Bloomberg

-0.151

-0.232

-0.318

-0.344

-0.809

-0.072

0.453

0.651

-0.451

-0.887

-0.132

0.695

0.713

-0.242

KRW

CHF

AUD

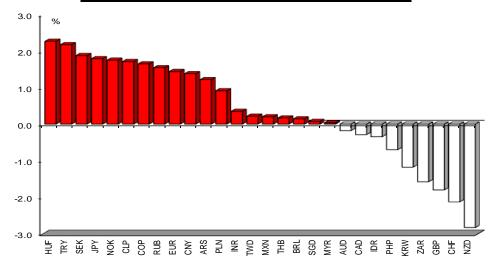
GBP

EUR

Immediate technical support and resistance levels								
	S2	S1	Current	R1	R2			
EUR-USD	1.1707	1.1800	1.1808	1.1864	1.1900			
GBP-USD	1.2713	1.2780	1.2791	1.2800	1.2938			
AUD-USD	0.7828	0.7900	0.7902	0.7950	0.8000			
NZD-USD	0.7198	0.7200	0.7225	0.7300	0.7324			
USD-CAD	1.2441	1.2500	1.2550	1.2600	1.2630			
USD-JPY	108.65	109.00	109.17	110.00	111.14			
USD-SGD	1.3545	1.3600	1.3609	1.3668	1.3670			
EUR-SGD	1.5954	1.6000	1.6070	1.6100	1.6118			
JPY-SGD	1.2400	1.2446	1.2466	1.2500	1.2544			
GBP-SGD	1.7400	1.7406	1.7408	1.7500	1.7707			
AUD-SGD	1.0686	1.0700	1.0754	1.0800	1.0848			
Gold	1252.75	1253.76	1288.90	1296.87	1300.00			
Silver	16.51	17.00	17.06	17.10	17.13			
Crude	46.95	48.30	48.31	48.40	50.62			


Source: OCBC Bank

FX performance: 1-month change agst USD



Source: Bloomberg

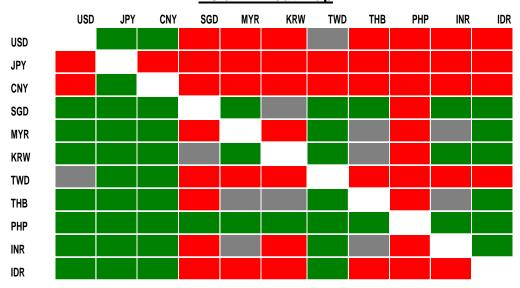




Source: OCBC Bank

MYR

Asia FX Heat Map





FX Trade Ideas

	Inception		B/S	Currency	Spot	Target Stop/Trailing Stop	Rationale			
	TACTICAL									
1	01-Aug-17		s	USD-JPY	110.18	107.75 111.45	No surprises expected from Fed- speak after the last FOMC			
2	16-Aug-17		s	GBP-USD	1.2888	1.2605 1.3035	Doused hawkish BOE expectations, space for a USD capitulation			
	STRUCTURA	\L								
3	09-May-17		В	GBP-USD	1.2927	1.3500 1.2535	USD skepticism, UK snap elections, positioning overhang, hawkish			
4	12-Jul-17			Bullish 2M 1X Spot ref: 1.14 Exp: 12/09/17	55; Strikes: 1	.1492, 1.1724;	ECB transitioning to neutral, Fed wavering			
5	12-Jul-17 Bearish 2M 1X1.5 USD-CAD Put Spread Spot ref: 1.2664; Strikes: 1.2653, 1.2415; Exp: 15/09/17; Cost: 0.50%						Hawkish BOC being increasingly priced in			
6	20-Jul-17			Bullish 2M 1X Spot ref: 0.79 Exp: 21/09/17	15; Strikes: 0	.7909, 0.8111;	More positive than expected RBA minutes, supportive data, weak USD			
	RECENTLY (CLOSED TRAD	E IDEA	S						
	Inception	Close	B/S	Currency	Spot	Close	Rationale	P/L		
1	17-Jul-17	20-Jul-17	В	GBP-USD	1.3077	1.2935	BOE rhetoric and vulnerable USD	-1.:		
2	28-Jun-17	21-Jul-17	В	USD-JPY	112.31	111.05	Yield differential argument supportive of the USD-JPY	-1.		
3	13-Jul-17	03-Aug-17	В	AUD-USD	0.7708	0.7935	Vulnerable USD, improving risk appetite, supportive China data	+2.		
4	05-Jun-17	03-Aug-17		2M USD-SGD Spot ref: 1.37 Exp: 03/08/17	96; Strikes 1.		Increasingly endemic USD + weakness, +ve risk appetite			
5	01-Aug-17	04-Aug-17	В	GBP-USD	1.3207	1.3060	Expected trace of hawkishness at BOE MPC	-1.		
6	23-May-17	08-Aug-17	s	USD-CAD	1.3494	1.2667	USD skepticism, sanguine risk appetite, supported crude	+6.		
7	18-Jul-17	14-Aug-17	s	USD-SGD	1.3671	1.3611	Vulnerable USD, implicit inflow for SGD	+0.		
8	04-Jul-17 16-Aug-17		В	EUR-USD	1.1346	1.1741	Draghi's change of stance in late June may further fuel the EUR	+3.		
							Jan-Aug*** 2017 Return	+7		



This publication is solely for information purposes only and may not be published, circulated, reproduced or distributed in whole or in part to any other person without our prior written consent. This publication should not be construed as an offer or solicitation for the subscription, purchase or sale of the securities/instruments mentioned herein. Any forecast on the economy, stock market, bond market and economic trends of the markets provided is not necessarily indicative of the future or likely performance of the securities/instruments. Whilst the information contained herein has been compiled from sources believed to be reliable and we have taken all reasonable care to ensure that the information contained in this publication is not untrue or misleading at the time of publication, we cannot guarantee and we make no representation as to its accuracy or completeness, and you should not act on it without first independently verifying its contents. The securities/instruments mentioned in this publication may not be suitable for investment by all investors. Any opinion or estimate contained in this report is subject to change without notice. We have not given any consideration to and we have not made any investigation of the investment objectives, financial situation or particular needs of the recipient or any class of persons, and accordingly, no warranty whatsoever is given and no liability whatsoever is accepted for any loss arising whether directly or indirectly as a result of the recipient or any class of persons acting on such information or opinion or estimate. This publication may cover a wide range of topics and is not intended to be a comprehensive study or to provide any recommendation or advice on personal investing or financial planning. Accordingly, they should not be relied on or treated as a substitute for specific advice concerning individual situations. Please seek advice from a financial adviser regarding the suitability of any investment product taking into account your specific investment objectives, financial situation or particular needs before you make a commitment to purchase the investment product. OCBC and/or its related and affiliated corporations may at any time make markets in the securities/instruments mentioned in this publication and together with their respective directors and officers, may have or take positions in the securities/instruments mentioned in this publication and may be engaged in purchasing or selling the same for themselves or their clients, and may also perform or seek to perform broking and other investment or securities-related services for the corporations whose securities are mentioned in this publication as well as other parties generally.

Co.Reg.no.:193200032W